

MONTHLY MEMBERSHIP PROGRESS REPORT

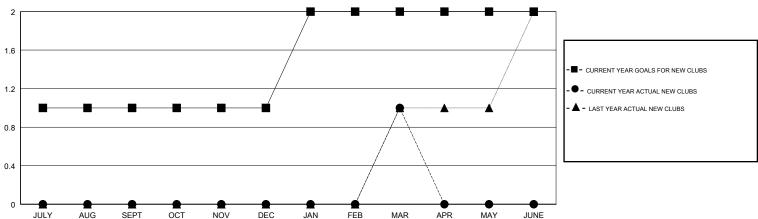
District 20 K1

Results as of: 03/31/2019

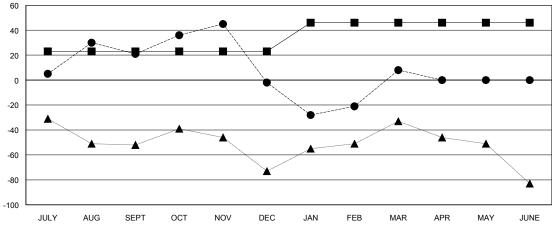


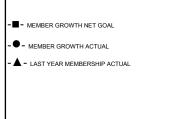
Clubs RESULTS FOR 2018-2019				Members RESULTS FOR 2018-2019			
JULY/AUG/SEPT	1	0	0	JULY/AUG/SEPT	23	69	41
OCT/NOV/DEC	0	0	0	OCT/NOV/DEC	0	71	91
JAN/FEB/MAR	1	1	0	JAN/FEB/MAR	23	61	48
APR/MAY/JUNE	0	0	0	APR/MAY/JUNE	0	0	0

GOALS AND ACTUAL NEW CLUBS CUMULATIVE









DROPPED CLUBS: 0		47 CLUBS OF 81 ADDED 1 OR MORE NEW MEMBERS	GENDER DISTRIBUTION MALE 799 (38.71%) FEMALE 1,265 (61.29%)	
DROPPED MEMBERS			Women Percentage Fiscal Year Goal: 62%	
DECEASED	9	CLICK HERE FOR CUMULATIVE	TOTAL FAMILY UNIT MEMBERS	
CLUB CANCELLED OTHER	171	MEMBERSHIP DATA	FAMILY MEMBERS PAYING HALF DUES	
TOTAL	180			

244

130